
### WARNER PARK BOAT LAUNCH PARKING LOT RECONSTRUCTION

CONTRACT NUMBER: 8220

MUNIS NOs: 17381 -51 -130



#### City of Madison Department of Public Works **PARKS DIVISION**

City-County Building, Suite 104 210 Martin Luther King, Jr. Blvd. PO Bŏx 2987 Madison, WI 53701-2987

play MADISON PARKS



WARNER PARK BOAT LAUNCH PARKING LOT RECONSTRUCTION

PROJECT LOCATION — (1101 WOODWARD DR MADISON, WI)

#### INDEX OF SHEETS

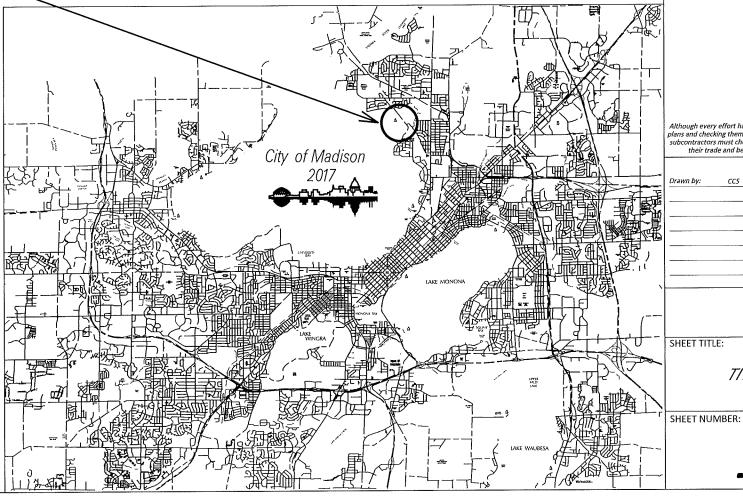
SHEET NO. 1 SHEET NO. P-1 SITE ACCESS AND EROSION CONTROL SHEET NO. P-2 REMOVALS SHEET NO. P-3 SITE GRADING SHEET NO. P-4 RESTORATION AND MATERIALS

SHEET NO. P-5 TRAFFIC MARKING AND SIGNAGE

SHEET NO. DI-D3

SHEET NO. E1–E3 ELECTRICAL AND LIGHTING PLANS

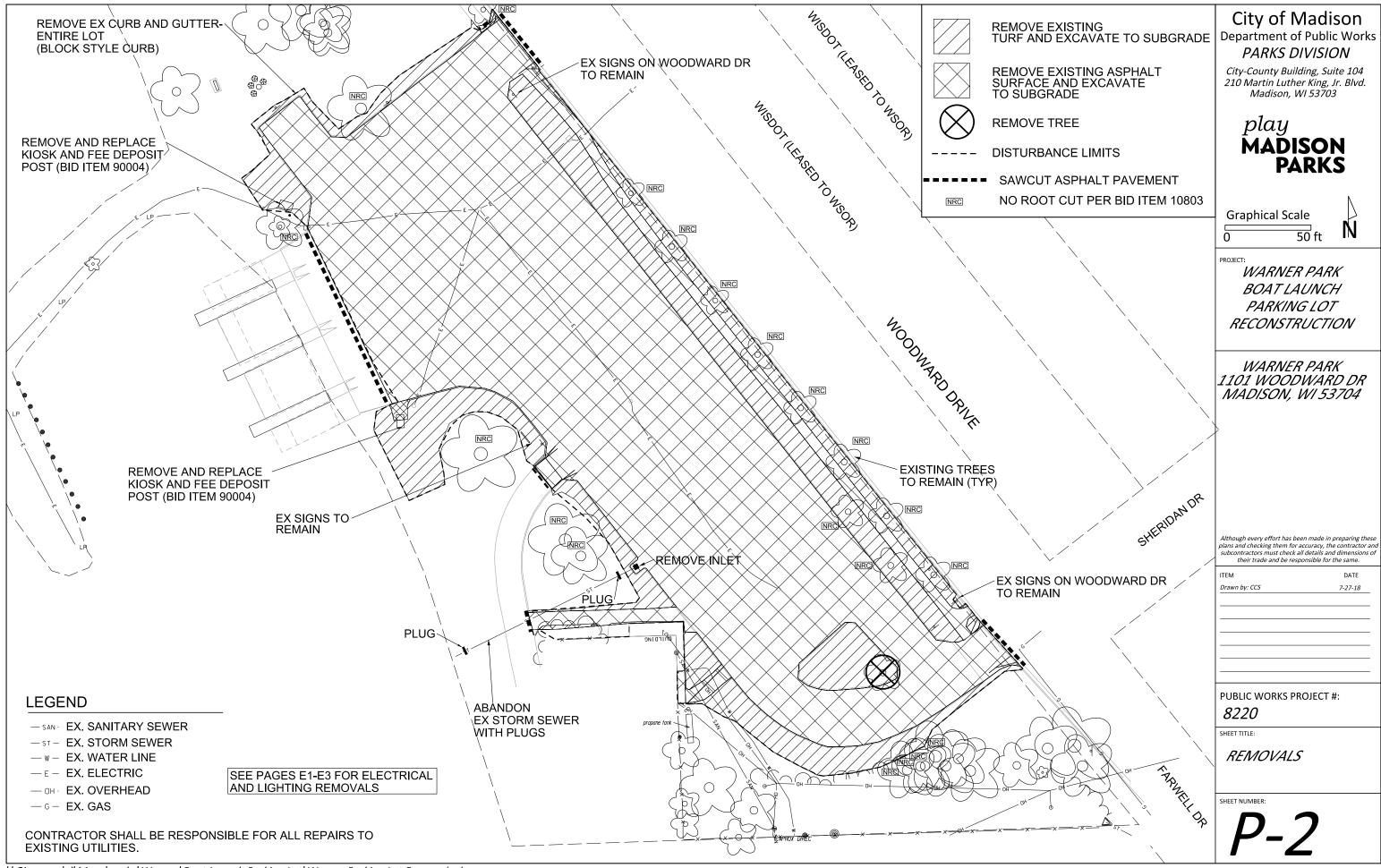
SHEET NO. E4-E5 LIGHTING PLAN

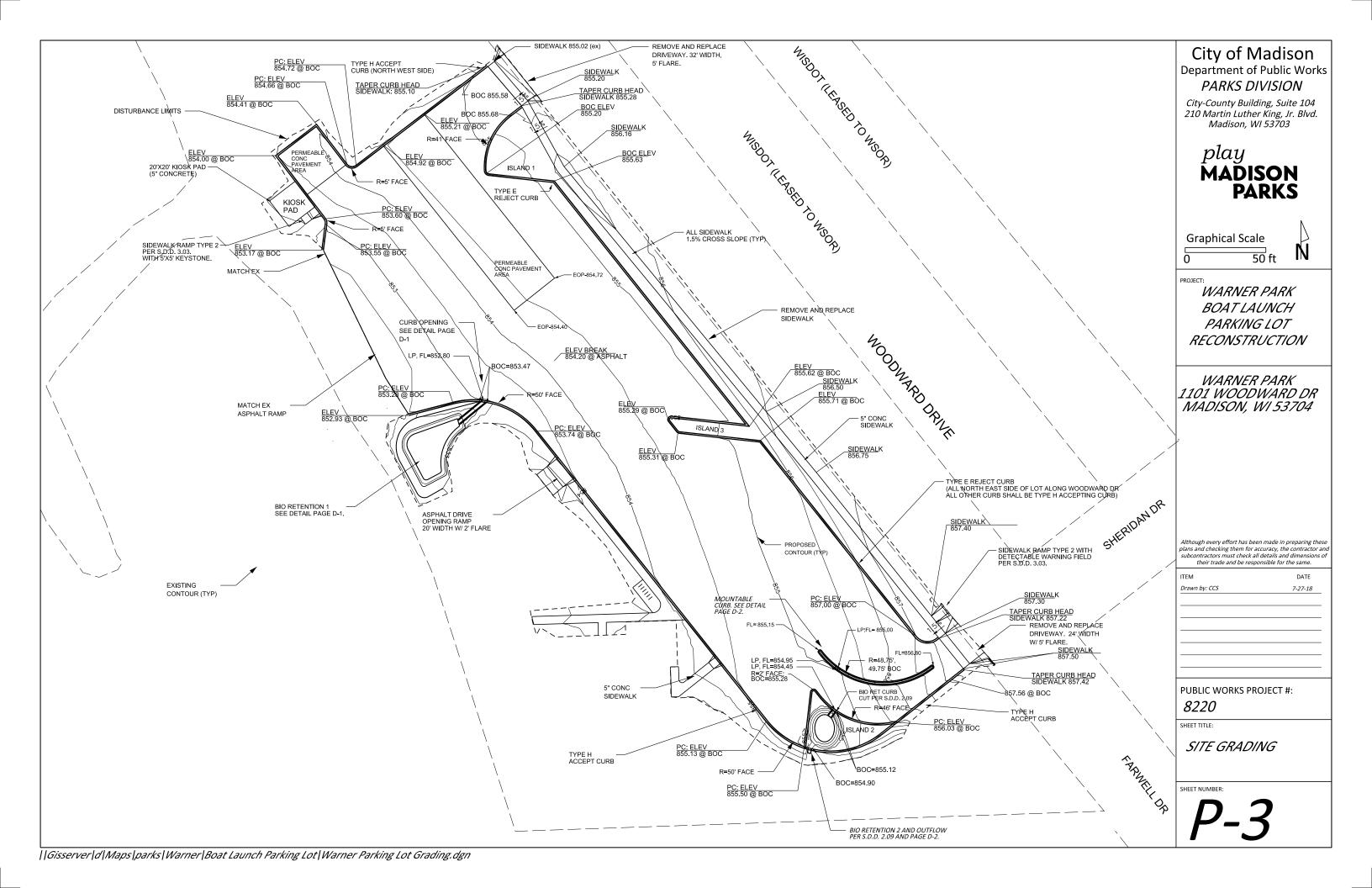


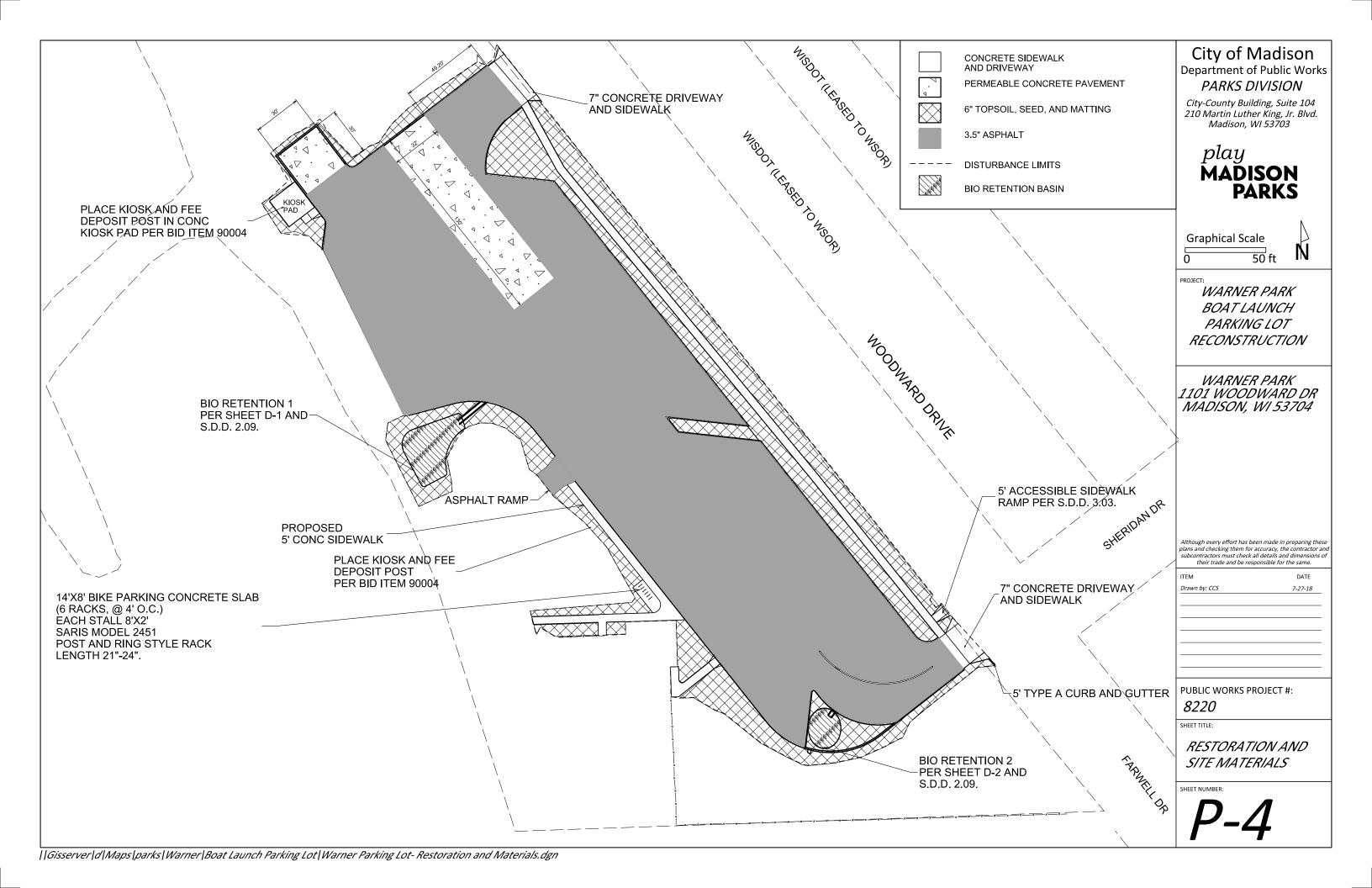
lans and checking them for accuracy, the contractor an ontractors must check all details and dimensions of their trade and be responsible for the same.

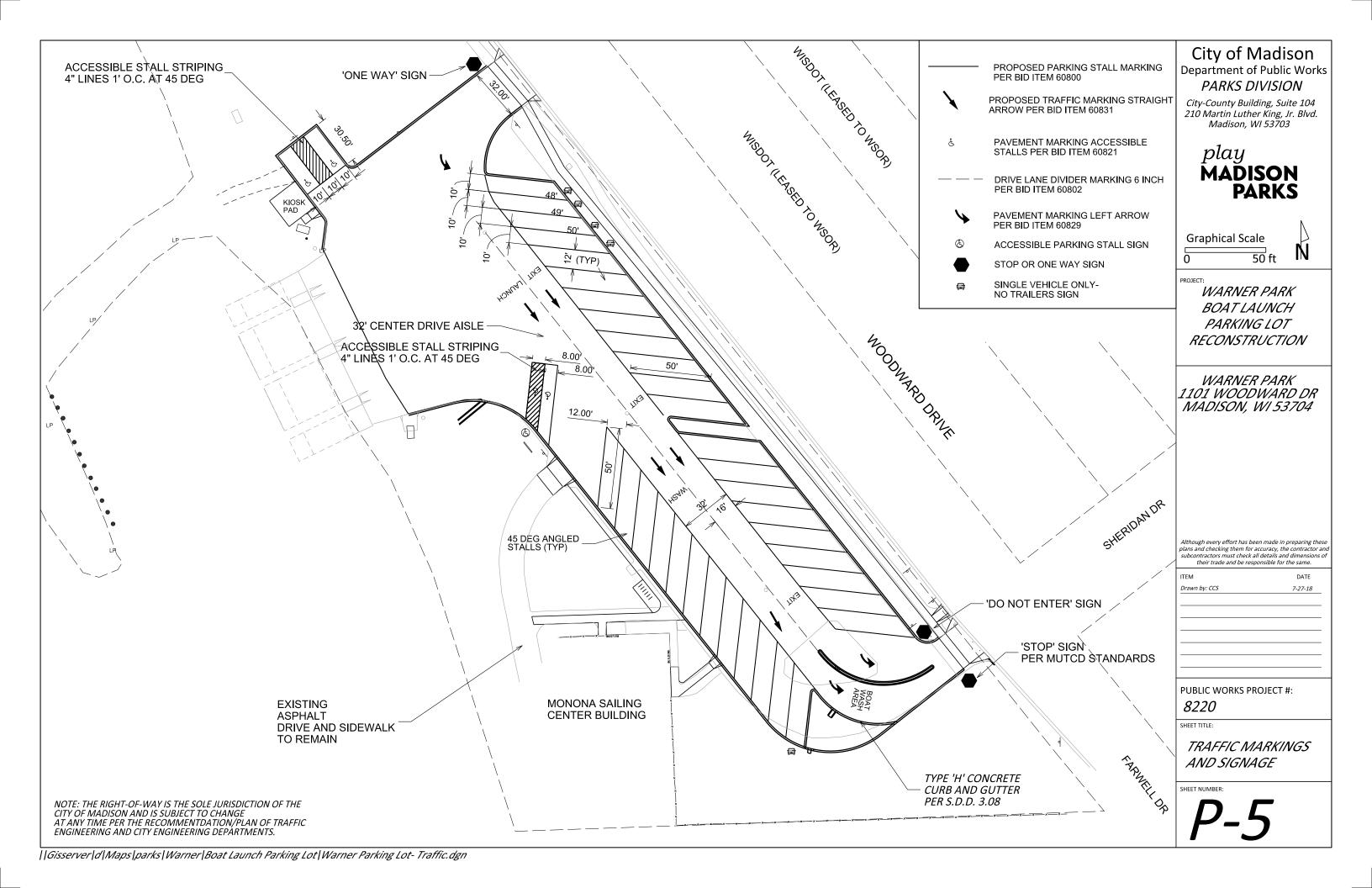
TITLE

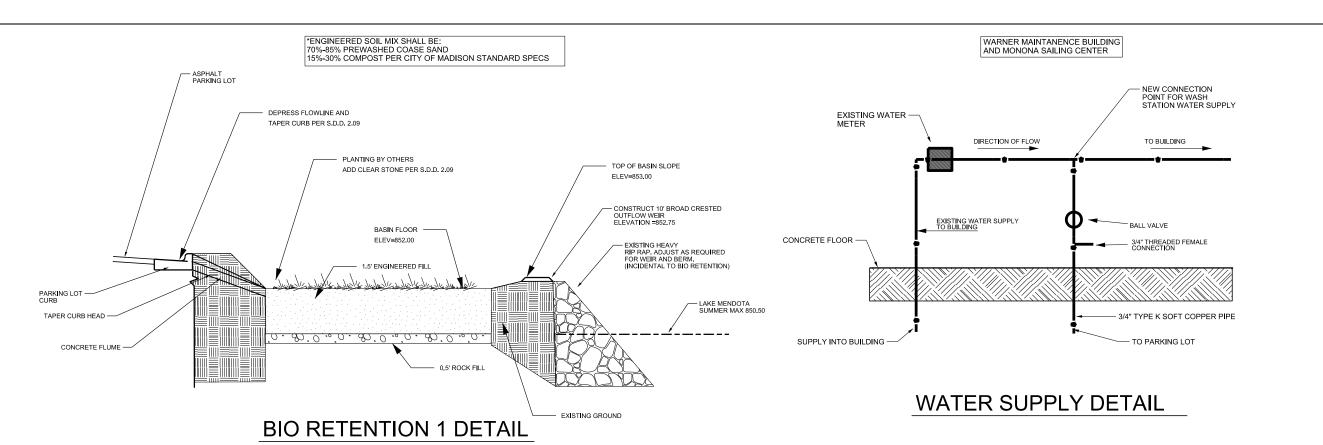


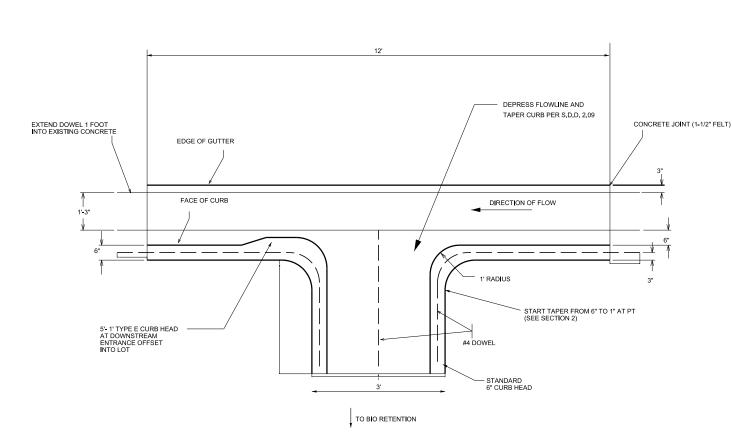




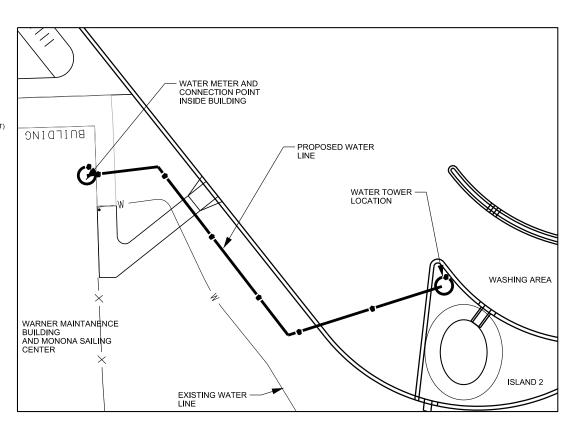












WASH STATION WATER SUPPLY

## City of Madison Department of Public Works PARKS DIVISION

City-County Building, Suite 104 210 Martin Luther King, Jr. Blvd. Madison, WI 53703

#### play MADISON PARKS

NOT TO SCALE

DDO1ECT:

WARNER PARK BOAT LAUNCH PARKING LOT RECONSTRUCTION

WARNER PARK 1101 WOODWARD DR MADISON, WI 53704

Although every effort has been made in preparing these plans and checking them for accuracy, the contractor and subcontractors must check all details and dimensions of

ITEM	DATE
Drawn by: CCS	7-27-18
-	

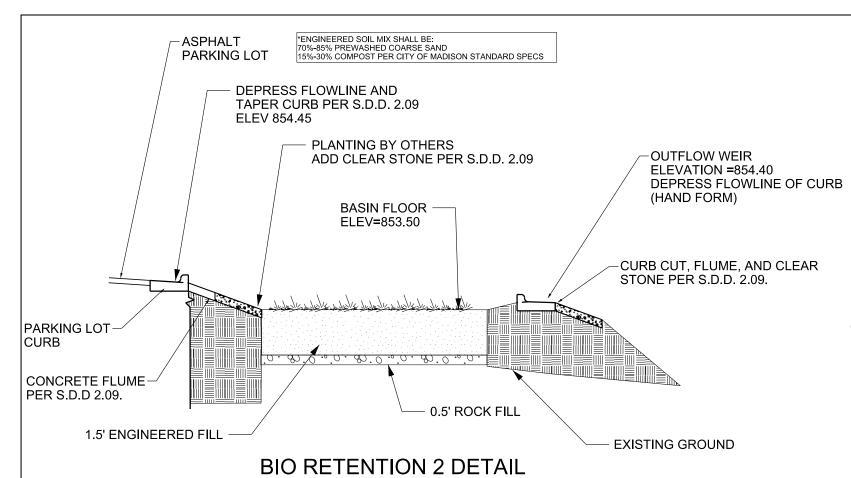
PUBLIC WORKS PROJECT #: 8220

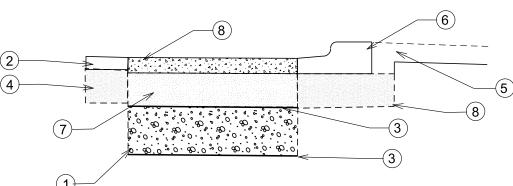
SHEET TITLE:

**DETAILS** 

SHEET NUMB

D-1





#### PERMEABLE PAVEMENT CROSS SECTION

# ACCEPT CURB (SOUTH SIDE) REJECT CURB (SOUTH SIDE) 12" 8" 12" 8" 12" 4" 4" 4" 9"

#### **MOUNTABLE CURB**

#### **GENERAL NOTES:**

LATERAL CONTRACTION JOINTS SHALL BE PLACED AT INTERVALS OF NOT MORE THAN 15' NOR LESS THAN 6' IN LENGTH. THE JOINTS SHALL BE A MINIMUM OF 3" IN DEPTH

EXPANSION JOINTS SHALL BE PLACED TRANSVERSLY AT RADIUS POINTS ON CURVES OF RADIUS 200' OR LESS, AND AT ANGLE POINTS, OR AS DIRECTED BY THE ENGINEER. THE EXPANSION JOINT SHALL BE A ONE PIECE ASPHALTIC MATERIAL HAVING THE SAME DIMENSIONS AS CURB & GUTTER AT THAT STATION AND BE  $\frac{1}{2}$ " THICK.

IN ALL CASES, CONCRETE CURB & GUTTER SHALL BE PLACED ON THOROUGHLY COMPACTED CRUSHED STONE

- 1) AGGREGATE STORAGE LAYER
- (2)3.5" HMA 4 LT 58-28 S ASPHALT PAVEMENT
- (3) FILTER FABRIC
- (4)12" CRUSHED AGGREGATE BASE COURSE GRAD 2; EXTEND 6" BEYOND CURB
- 56" TOPSOIL
- (6) CURB AND GUTTER
- (7) WASHED AGGREGATE BASE COURSE
- (8) 6" PERMEABLE PRECASE CONCRETE

City of Madison
Department of Public Works
PARKS DIVISION

City-County Building, Suite 104 210 Martin Luther King, Jr. Blvd. Madison, WI 53703

play MADISON PARKS

NOT TO SCALE

PROJEC

WARNER PARK BOAT LAUNCH PARKING LOT RECONSTRUCTION

WARNER PARK 1101 WOODWARD DR MADISON, WI 53704

Although every effort has been made in preparing these plans and checking them for accuracy, the contractor and subcontractors must check all details and dimensions of their trade and he recognitible for the came.

their trade and be responsible for the same.	
ITEM	DATE
Drawn by: CCS	7-27-18

PUBLIC WORKS PROJECT #:

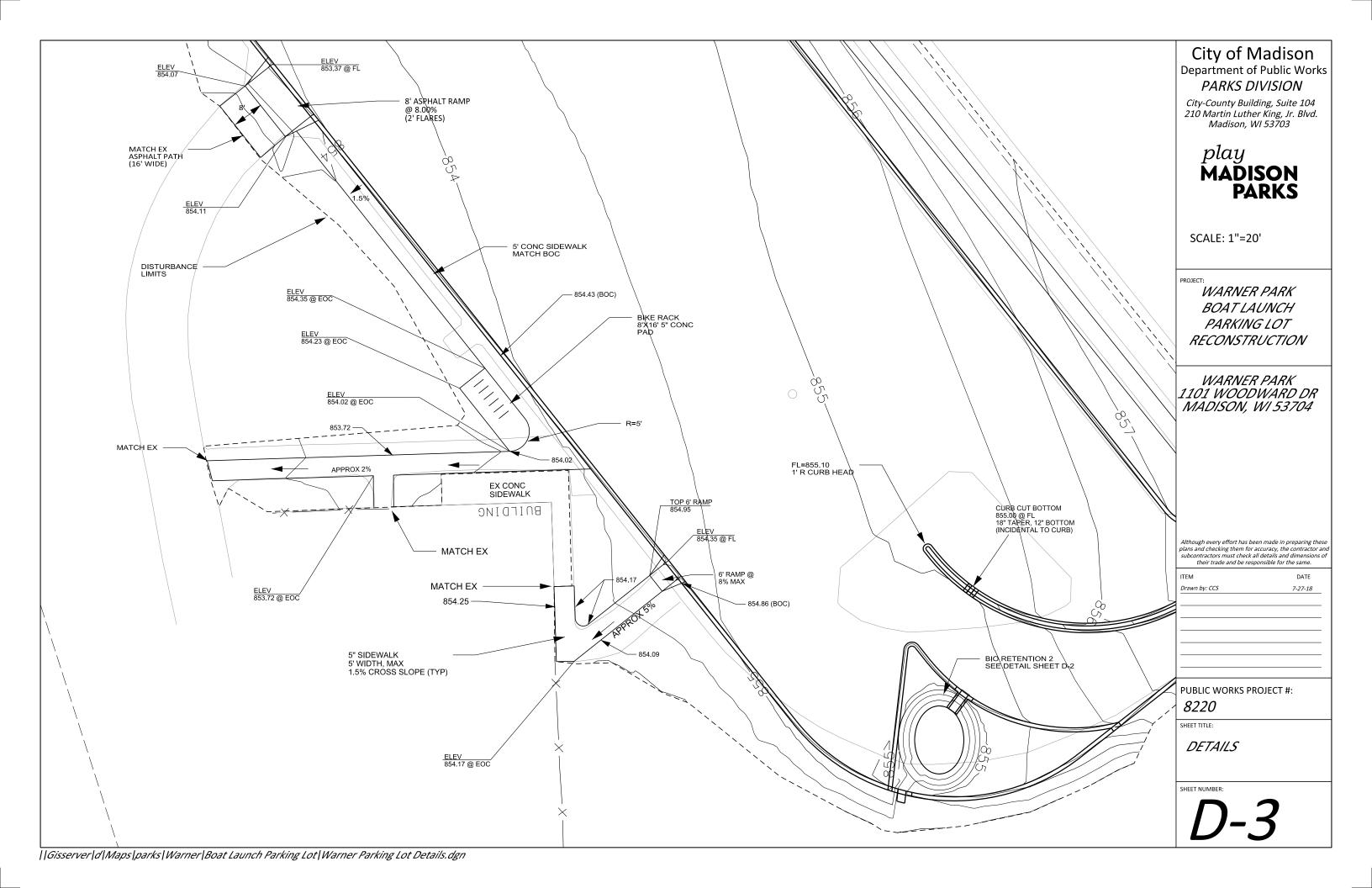
*8220* 

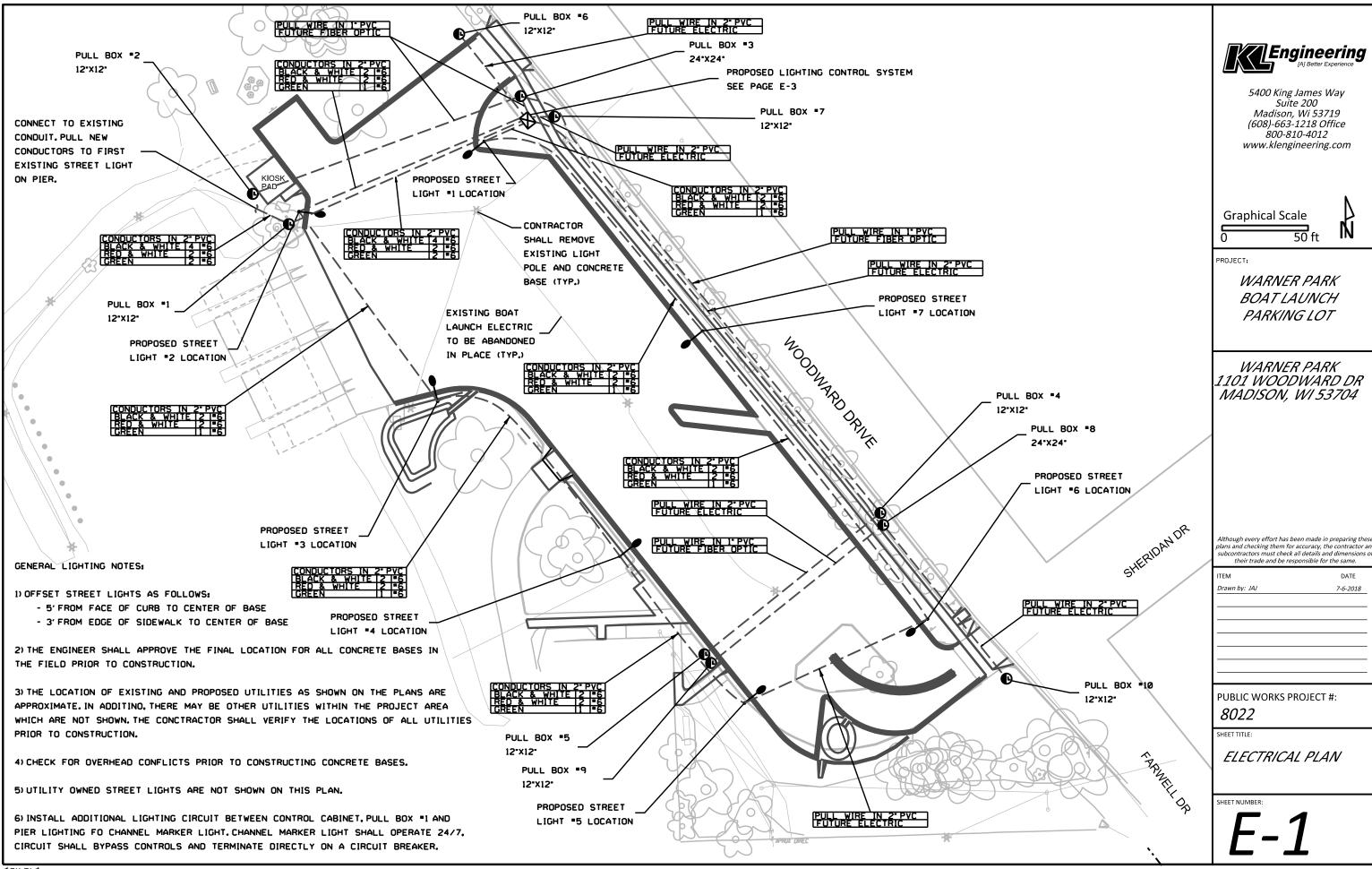
SHEET TITLE:

**DETAILS** 

SHEET NUMBER

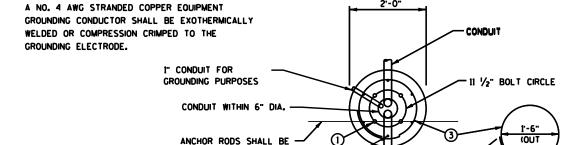
D-2



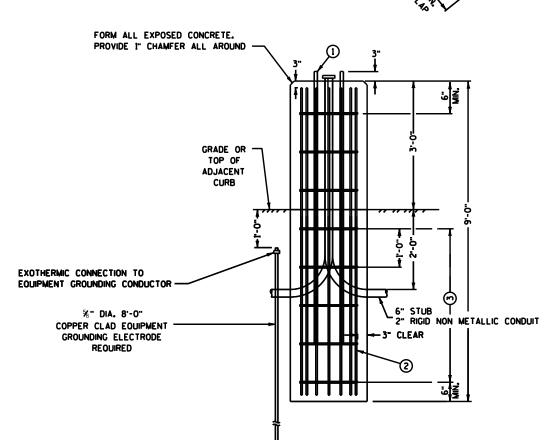




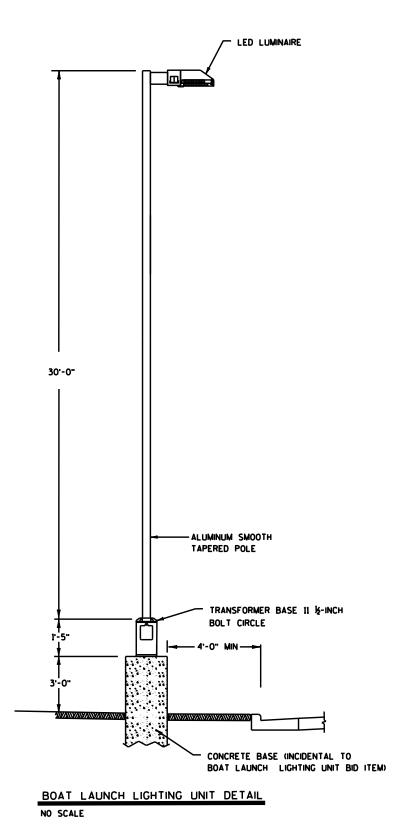
- 1) TYPE AND DEPTH OF ANCHOR BOLT AS PER MANUFACTURER SPECIFICATIONS
- (6) NO. 4 BAR STEEL REINFORCEMENT SPACED EQUALLY AROUND.
- 3 NO. 4 BAR STEEL REINFORCEMENT AT 12".



ORIENTED PARALLEL TO THE ROADWAY



CONCRETE BASE
NO SCALE



Engineering
(A) Better Experience

5400 King James Way Suite 200 Madison, Wi 53719 (608)-663-1218 Office 800-810-4012 www.klengineering.com

Graphical Scale

0 50

PROJECT:

WARNER PARK BOAT LAUNCH PARKING LOT

WARNER PARK 1101 WOODWARD DR MADISON, WI 53704

Although every effort has been made in preparing these plans and checking them for accuracy, the contractor and subcontractors must check all details and dimensions of their trade and be responsible for the same.

PUBLIC WORKS PROJECT #: 8022

SHEET TITLE:

ELECTRICAL PLAN

E \_

